DyScale: Job Scheduler for Diverse Multicore Processors within Hadoop

Lakshmi B¹, Vasudeva R²

¹4th Sem MTech, Department of CSE, CBIT-Kolar Email : lakshmibreddy93@gmail.Com

²Assistant Professor,Department of CSE,CBIT-Kolar vasudev.ram@gmail.com

Abstract : The capable of serving a purpose well recent multicore processor is often impelled by a known power budget that needed designer to appraise diverse decision trade-offs, e.g., to opt between many slow, power-efficient cores, or fewer faster, power-hungry cores ,or a combination of both slow and fast cores. DyScale is a most modern scheduling framework which exploits opportunity and performance benefits of makes use of servers with heterogeneous multi-core processor for MapReduce processing. These heterogeneous cores are used to form a dissimilar virtual resource pools; each resource pool is grouped by the unique core type. These virtual pools consist of resources of distinct virtual Hadoop clusters that function over the similar datasets and that can share their resources if required. Resource pools can be utilized for multiclass job scheduling. As the similar data can be access with the either "slow slots" or "fast slots", spare resources slot can be shared between dissimilar resource pools. Evaluates Performance benefits of DyScale against First in First out (FIFO) and capacity job schedulers that are generally used within Hadoop community

Keywords: MapReduce; Hadoop; heterogeneous systems; performance; scheduling

1. INTRODUCTION

The developing modern system on a chip might include heterogeneous cores so as to execute the same instruction set as exhibiting diverse power and performance characteristics. The offered SoC design is develop a multiplicity of choices within the same power envelop and to investigate the different decision trade-of MapReduce workload contain tasks by diverse performance goals: large, batch jobs that are throughput oriented, and smaller interactive jobs that are response time sensitive .The heterogeneous multi-core processors with the aim of both fast and slow cores become an interesting design point for sustaining different performance objectives of MapReduce jobs DyScale that exploits capabilities obtainable by heterogeneous cores within a single multi-core processor for getting a diversity of performance objectives MapReduce along with its open source accessing

DyScale that exploits capabilities obtainable by heterogeneous cores within a single multi-core processor for getting a diversity of performance objective .MapReduce along with its open source accessing large data sets. MapReduce jobs are automatically parallelized, distributed, and executed under a large cluster of commodity machines. Initially, Hadoop was meant for batch-oriented processing of large jobs. To recover the execution time of small MapReduce jobs, one cannot make use of the scale-out approach, but could benefit using a scale-up approach. DyScale scheduler operates potential benefits of heterogeneous multi-core processors for "faster" processing of the small, interactive MapReduce jobs, while at the same time offering an enhanced throughput and performance for large, batch job processing.

2. BACKGROUND: MAPREDUCE

MapReduce is a powerful programming model designed used for processing a large scale datasets in a distributed as well as parallel manner. Initially developed by Google, and soon after popularized through its open-source implementation Hadoop, MapReduce is used by companies including Google, Yahoo!, Face book, Amazon, and IBM[1].

As shown in Figure 1, Data processing request in the MapReduce framework, called a job, which of include two types of tasks: map and reduce. A map will take a set of data and processes it on the way to give intermediate results (key-value pairs). Followed by, reduce tasks bring the intermediate results as well as carry out further computations on the way to produce the final result. Map and reduce tasks are assigned to the machines in the computing cluster by the master node which keeps track of the status of these tasks to handle the computation process. The most important advantage of MapReduce is that it is easy to scale data processing under multiple computing nodes.[2]

Job scheduling within Hadoop. Now scheduling is execute by a master node called Job Tracker. The responsible of this Job Tracker is to take requests from a client and handing over Tasktracker, through tasks to be performed. Job scheduling within Hadoop. Now scheduling is execute by a master node called Job Tracker. The responsible of this Job Tracker is to take requests from a client and handing over Tasktracker, through tasks to be performed. The worker Tasktracker every so often connects to the master JobTracker to report present status and the available slots. The JobTracker decide the next job to execute based on the reported information as well as according to a scheduling policy

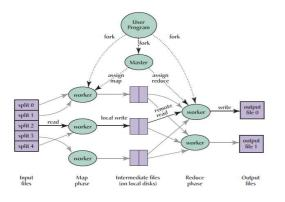


Figure 1: MapReduce Overview

Tasktracker is a daemon that accepts tasks (Map, Reduce and Shuffle) from the JobTracker. The Tasktracker keeps sending a heartbeat message to the JobTracker to notify that it is alive. Along with the heartbeat it also sends the free slots available within it to process tasks. Tasktracker starts and monitors the Map & Reduce Tasks and sends progress/status information back to the JobTracker

3. RELATED WORK

J. Dean et al. has conducted experiment on the "MapReduce: simplified data processing on large clusters[1]", in which MapReduce is a programming model as well as associated implementation meant for processing and generating large datasets that is open to a broad multiplicity of real-world tasks. Users identify the computation in terms of a map and a reduce function, and the fundamental runtime system automatically parallelizes the computation across large-scale clusters of machines, handles machine failures, and schedules intermachine communication to make efficient use of the network and disks. Programmers find the system easy to use: more than ten thousand distinct MapReduce programs have been implemented internally at Google over the past four years, and an average of one hundred thousand MapReduce jobs are executed on Google's clusters every day, processing a total of more than twenty petabytes of data per day.

M.Zaharia has conducted experiment on "Delay scheduling: A simple technique for achieving locality and fairness in cluster scheduling[3]" for improving MapReduce in the heterogeneous environment.As organizations start to use data-intensive cluster computing systems like Hadoop and Dryad for more applications, there is a growing need to share clusters between users. However, there is a conflict between fairness in scheduling and data locality (placing tasks on nodes that contain their input data). We illustrate this problem through our experience designing a fair scheduler for a 600-node Hadoop cluster at Facebook. To address the conflict between locality and fairness, we propose a simple algorithm called delay scheduling: when the job that should be scheduled next according to fairness cannot launch a local task, it waits for a small amount of time, letting other jobs launch tasks instead. We find that delay scheduling achieves nearly optimal data locality in a variety of workloads and can increase throughput by up to 2x while preserving fairness. In addition, the simplicity of delay scheduling makes it applicable under a wide variety of scheduling policies beyond fair sharing

J. Xie et al. conducted an experiment which will improving the MapReduce performance during data placement in

heterogeneous Hadoop clusters [4]. The MapReduce framework can make simpler the complexity of running distributed data processing functions across multiple nodes in a cluster, since MapReduce allows a programmer with no explicit knowledge of distributed programming to make his/her MapReduce functions running in parallel across multiple nodes in the cluster. MapReduce will automatically handle the gathering of results across the multiple nodes as well as return a single result or set. More significantly, the MapReduce platform can suggest fault tolerance that is completely transparent to programmers. This paper focus on get better the MapReduce performance during a heterogeneityaware data placement strategy: faster nodes store larger quantity of input data. In this way, many tasks can be executed by the faster nodes exclusive of a data transfer for the map execution. It deal with addresses the problem of how to place data across nodes in a way that every node has a balanced data processing load. known a data rigorous application running on a Hadoop MapReduce cluster, our data placement scheme adaptively balances the quantity of data stored in each node to achieve enhanced data- processing performance.

G.Lee, et al. conducted an experimentation on the "Heterogeneityaware resource allocation and scheduling in the cloud [5]," Data analytics which are key applications running in cloud computing environment. To progress performance and cost-effectiveness of a data analytics cluster in the cloud computing environment, the data analytics system must report for heterogeneity of the environment and workloads. In addition, it also desires to provide fairness with jobs while multiple jobs shared the cluster. In this work it mostly focus on resource allocation and job scheduling on a data analytics system in the cloud to embrace the heterogeneity of the underlying platforms and workloads. It suggest to divide the resources into two dynamically adjustable pools as well as use the new metric "progress share" to define the share of a job in a heterogeneous environment with the intention of better performance and fairness can be achieved. This approach just allocates resources based on the job storage requirement. Polo et al. [6] alter the MapReduce scheduler to facilitate it to use special hardware like GPUs to accelerate the MapReduce jobs in the diverse MapReduce cluster. Jiang et al. [7] developed a MapReduce-like system during heterogeneous CPU and GPU clusters

Q. Chen et al. has conducted experiment Samar: A self-adaptive MapReduce scheduling algorithm in heterogeneous environment [8]",a self-adaptive MapReduce scheduling algorithm which use to splits the job into plenty of fine-grained map and reduce tasks, afterward assigns them to a succession of nodes. temporarily, it reads past information which stored on each node as well as updated after every execution. Followed by, SAMR adjusts time weight of every stage of map and reduce tasks according to the historical information. Hence, it gets the progress of every task exactly and finds which tasks requires backup tasks. What's more, it identifies slow nodes along with classify them into the sets of slow nodes, SAMR doesnot launch backup tasks on them, ensuring the backup tasks will not be slow tasks to any further extent.

F. Ahmad et al. conducted experiment Tarazu: Optimizing Imapreduce on heterogeneous clusters[9]" in which Data centerscale clusters are evolving towards heterogeneous hardware for power, cost, differentiated price-performance, and other reasons. MapReduce is a well-known programming model to process large amount of data on data center-scale clusters. Most MapReduce implementations have been designed and optimized for homogeneous clusters. Unfortunately, these implementat ions perform poorly on heterogeneous clusters (e.g., on a 90-node cluster that contains 10 Xeon-based servers and 80 Atom-based servers, Hadoop performs worse than on 10-node Xeon-only or 80-

node Atom-only homogeneous sub-clusters for many of our benchmarks). This poor performance remains despite previously proposed optimizations related to management of straggler tasks. In this paper, we address MapReduce's poor performance on heterogeneous clusters. Our first contribution is that the poor performance is due to two key factors: (1) the non-intuitive effect that MapReduce's built-in load balancing results in excessive and bursty network communication during the Map phase, and (2) the intuitive effect that the heterogeneity amplifies load imbalance in the Reduce computation. Our second contribution is Tarazu, a suite of optimizations to improve MapReduce performance on heterogeneous clusters. Tarazu consists of (1) Communication-Aware Load Balancing of Map computation (CALB) across the nodes, (2) Communication-Aware Scheduling of Map computation (CAS) to avoid bursty network traffic and (3) Predictive Load Balancing of Reduce computation (PLB) across the nodes. Using the above 90-node cluster, we show that Tarazu significantly improves performance over a baseline of Hadoop with straightforward tuning for hardware heterogeneity.

Z. Zhang et al. conducted experiment "Benchmarking approach for designing a mapreduce performance model[10]" in which MapReduce environments, many of the programs are reused for processing a regularly incoming new data. A typical user question is how to estimate the completion time of these programs as a function of a new dataset and the cluster resources. In this work , we offer a novel performance evaluation framework for answering this question. We observe that the execution of each map (reduce) tasks consists of specific, well-defined data processing phases. Only map and reduce functions are custom and their executions are userdefined for different MapReduce jobs. The executions of the remaining phases are generic and depend on the amount of data processed by the phase and the performance of underlying Hadoop cluster. First, we design a set of parameterizable microbenchmarks to measure generic phases and to derive a platform performance model of a given Hadoop cluster. Then using the job past executions, we summarize job's properties and performance of its custom map/reduce functions in a compact job profile. Finally, by combining the knowledge of the job profile and the derived platform performance model, we offer a MapReduce performance model that estimates the program completion time for processing a new dataset. The evaluation study justifies our approach and the proposed framework: we are able to accurately predict performance of the diverse set of twelve MapReduce applications. The predicted completion times for most experiments are within 10% of the measured ones (with a worst case resulting in 17% of error) on our 66-node Hadoop cluster.

S. Rao et al. conducted experiment "Sailfish: A framework for large scale data processing[11]" in which he present Sailfish, a new Map-Reduce framework for large scale data processing. The Sailfish design is centered around aggregating intermediate data, specifically data produced by map tasks and consumed later by reduce tasks, to improve performance by batching disk I/O. We introduce an abstraction called *I*-files for supporting data aggregation, and describe how we implemented it as an extension of the distributed filesystem, to efficiently batch data written by multiple writers and read by multiple readers. Sailfish adapts the Map-Reduce layer in Hadoop to use I-files for transporting data from map tasks to reduce tasks. We present experimental results demonstrating that Sailfish improves performance of standard Hadoop; in particular, we show 20% to 5 times faster performance on a representative mix of real jobs and datasets at Yahoo!. We also demonstrate that the Sailfish

design enables auto-tuning functionality that handles changes in data volume and skewed distributions effectively, thereby addressing an important practical drawback of Hadoop, which in contrast relies on programmers to configure system parameters appropriately for each job, for each input dataset. Our Sailfish implementation and the other software components developed as part of this paper has been released as open source.

4. SYSTEM ARCHITECTURE

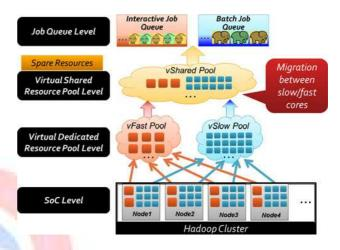


Figure 2:Dyscale system architecture

Virtual Shared (vShare) Resource pool to make use of spare resources as shown in Figure2 the spare slots place into the vShare pool. Slots in the vShare resource pool be able to used by any job queue. The good organization of the describe resource sharing might be more improved by introducing the TaskMigration mechanism.For example, the jobs from the InteractiveJobQueue use fast slots if fast are not available than we can use spare slow slots until the future fast slots become available.These tasks are migrated to the newly released fast slots so that the jobs from the InteractiveJobQueue always use optimal resources. Similarly, the migration mechanism allows the batch job to use temporarily spare fast slots if the InteractiveJobQueue is empty. These resources are returned by migrating the batch job from the fast slots to the released slow slots when a new interactive job arrives.

5. RESULTS

Results with a range of MapReduce applications on a Hadoop cluster designed with completely different electronic equipment frequencies .Then have a tendency to analyze and compare simulation results based on artificial Facebook traces, that emulate the execution of the Facebook employment on a Hadoop cluster to quantify the results of solid versus heterogeneous processors. We have a tendency to additionally the DyScale computer hardware performance under completely different job arrival rates and measure its performance benefits compared to the first in first out and Capacity [12] job schedulers that are broadly speaking employed by the Hadoop community

5.1 Experimental Testbed and Workloads

The 8-node Hadoop tendency to make use of 8-node Hadoop

cluster as our experimental testbed. Every node may be a power unit Proliant deciliter 120 G7 server that employs the most

Applica tion		Input data	Int er m dat a	outpu t	#map,re duce tasks
1.Teraso rt	synt h	31	31	3 1	450, 28
2.Wordc ount	wiki	50	9.8	5.6	788,28
3.Grep	wiki	50	3*10 ⁻⁸	1*10 ⁻⁸	788,1
4.Invind ex	wiki	50	10. 5	8.6	788,28
5.Rankin vindex	wiki	46	48	45	768,28
6.Term vector	wiki	50	4.1	0.002	788,28
7.SeqCo unt	wiki	50	45	39	788,28
8.Selffoi n	synt h	28	25	0.15	448,28
9.AdjLis t	synt h	28	11	11	507,28
10.Hist movies	netfli x	27	3* 10 _ ⁵	7*10 ⁻⁸	428,1
11.Hist rating	netfli x	27	$2* \\ 10^{-5}$	6*1 <mark>0-⁸</mark>	428,1
12.classi fication	netfli x	27	0.0 08	0.006	428,50
13.K mean	netfli x	27	27	27	428,50

recent Intel Xeon quad-core processor E31240 @ 3.30Ghz.The processor offers a collection of processor frequencies variable from one.6 to 3.3 Ghz, and Each core frequency will be set on an individual basis. The memory size of the server is 8 GB. There is one 128 GB disk committed for system usage and 6 additional 300 GB disks dedicated to Hadoop and knowledge. The servers use one Gigabit LAN and are connected with a ten Gigabit LAN Switch. Use Hadoop 1.0.0 with one dedicated server as Job Tracker and Name

Table 1Application Classification

Node, and therefore the remaining seven servers as workers. The tendency to tack one map and one reduce slot per core, i.e., four map slots and four reduce slots per every worker node. The HDFS blocksize is about to 64MB and therefore the replication level is about to three. We have a tendency to use the default Hadoop task failure mechanism to handle task failures .Cluster as our experimental testbed. every node may be a power unit Proliant deciliter one hundred twenty G7 server that employs the newest Intel Xeon quad-core processor E31240@ 3.30 Ghz. The processor offers a collection of governable processor frequencies variable from one.6 to 3.3 Ghz , and every core frequency will be set on an individual basis. The server is eight

GB. There's one 128 GB disk dedicated for system usage and 6 extra three hundred GB disks dedicated to Hadoop and knowledge. The servers use one Gigabit LAN and are connected by a ten Gigabit LAN Switch. We use Hadoop 1.0.0 with one dedicated server as Job Tracker and Name Node, and therefore the remaining seven servers as workers. We have a tendency to tack one map and one cut back slot per core, i.e., four map slots and 4 reduce slots per every worker node. The HDFS blocksize is about to sixty four MB and therefore the replication level is about to three. We have a tendency to use the default Hadoop task failure mechanism to handle task failures.

Choose thirteen various MapReduce applications [9] to run experiments in our Hadoop cluster. The high level description of these applications is given in Table 1. Applications 1, 8, and 9 use synthetically generated knowledge as input. Applications 2 to 7 method Wikipedia articles. Applications 10 to 13 method Netflix ratings. The intermediate data is that the output of map task process. This data serves as the input file for scale back task process. If the intermediate knowledge size is massive, then additional knowledge has to be shuffled from map tasks to cut back tasks. In which tend to decision such jobs shuffle-heavy. Output knowledge has to be written to the distributed storage system (e.g., HDFS). Once the output knowledge size is large, tend to decision such jobs write-heavy. Shuffle-heavy and write-heavy applications tend to use additional networking and IO resources Selected applications for our experiments represent a variety of MapReduce process patterns for instance ,TeraSort, RankInv Index, SeqCount, and KMeans area unit each shuffle-heavy and write-heavy. Grep, Hist Movies, HistRatings, and Classification have a considerably reduced data size once the map stage and thus belong to the shuffle-light and write-light class. Additionally, some applications as well as Classification and KMeans Selected applications for our experiments represent a variety of MapReduce process patterns. for instance, TeraSort, RankInvIndex, SeqCount, and KMeans area unit each shuffle-heavy and write-heavy. Grep, HistMovies, HistRatings ,and Classification have a considerably reduced data size once the map stage and thus belong to the shuffle-light and write-light class.. Additionally, some applications as well as Classification and KMeans computation-intensive as a result of their map part process time is orders of magnitude beyond different phases. The selected applications exhibit completely different process patterns and allow for a close analysis on a various set of MapReduce workloads.

5.2 Experimental Results with Different CPU Frequencies

Since the heterogeneous multi-core processors aren't however available for provisioning a true testbed and performing arts experiments directly, we'd like to know however execution on "fast" or "slow" cores could impact performance of Map-Reduce applications. Here a tendency to aim to through empirical observation valuate the impact of "fast" and "slow" cores on the completion time of representative MapReduce applications. We mimic the existence of quick and slow cores by exploitation the C.P.U. frequency control obtainable within the current hardware. These experiments area unit vital, as a result of Hadoop and MapReduce applications area unit thought-about to be disk-bound, and intuitively, what's the performance impact of various CPU frequencies. We run all applications from Table a pair of on our experimental

cluster exploitation 2 scenarios: i) C.P.U. frequency of all processors is set to one.6 rate for emulating "slow" cores, and ii) C.P.U. frequency of all processors is about three.3 Ghz, e.g., two times faster, for emulating "fast" cores. we have a tendency to flush memory once each experiment and disable write cache to avoid

caching interference .All activity experiments area unit performed 5 times.




Figure 3: Average measured map task duration and normalized speedup of map tasks in the experiments when the CPU frequency is scaled-up from 1.6 to 3.3 Ghz.To better perceive the higher than, we tend to performed any analysis at the section level length. every map task processes a logical split of the input file (e.g., sixty four MB) and performs the following steps: scan, map, collect, spill, and merge phases, see Figure. 4. The map task reads the info, applies the map perform on every record, and collects the ensuing output in memory. If this intermediate information is larger than the in-memory buffer, it's spilled on the native disk of the machine capital punishment the map task and incorporated into one file for every scale back task. The scale back task process is comprised by the shuffle, reduce, and write phases. within the shuffle section, the reduce tasks fetch the intermediate information files from the already completed map tasks and type them in the end intermediate information is shuffled, a final pass is created to merge sorted files.

In the reduce section, information is passed to the user-defined scale back perform .The output from the scale back perform is written back to the distributed filing system within the write section. By default, three copies square measure written to totally different employee nodes.Figure3. Measured job completion time and speed (normalized) once the computer hardware frequency is scaled-up from one.6 to 3.3 GHz.Figure4



Figure 4: Reduce tasks processing pipeline.

Report the average measured map task durations with CPU frequencies of 1.6 and 3.3 Ghz in Figure 6 a and the reduce task durations in Figure 4a. For different applications, the time spent in the shuffle and write phases is different and depends on the amount of intermediate data and output data written back to HDFS These shuffle and write portions of the processing time influence the outcome of the overall application speedup. Analysis reveals that the map task processing for different applications have a similar speedup profile when executed on a 3.3 Ghz CPU. In experiments, this speedup is close to two across all 13 applications, see Figure5b. However, the shuffle and write phases in the reduce stage often show very limited speedup across applications (on average 20 percent, see Fig. 5b) due to different amount of data processed at this stage.

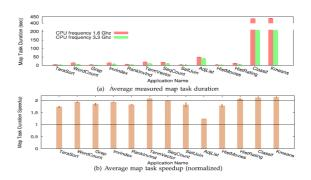


Figure 5:Average measured map task duration and normalized speedup of map tasks in the experiments when the CPU frequency is scaled-up from 1.6 to 3.3 Ghz.

By looking at the results in Figure. 4b-5b, one may suggest the following simple scheduling policy for improving MapReduce job performance and taking advantage of heterogeneous multiprocessors. Run map tasks on faster cores and reduce tasks on slower cores. However, performance of many large jobs is critically impacted not only by the type of slots allocated to the job tasks, but by the number of allocated slots core

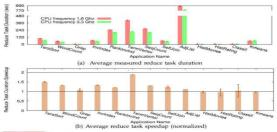


Figure 6: Average measured reduce task duration and normalized speedup of reduce tasks in the experiments when the CPU frequency is scaled-up from 1.6 to 3.3 Ghz.

5.3 Simulation Framework and Results

As the heterogeneous multi-core processors don't seem to be nonetheless readily offered, in which tend to perform a simulation study mistreatment the extended MapReduce machine SimMR [13] and an artificial Facebook employment [3]. Additionally, simulation permits a lot of comprehensive sensitivity analysis. Our goal is to match the job completion times and to perform a sensitivity analysis when a employment is dead by completely different Hadoop clusters deployed on either solid or heterogeneous multi-core processors.

The event-driven machine SimMR consists of the subsequent three elements, see Figure 7: A Trace Generator creates a replayable MapReduce workload. additionally, the Trace Generator will produce traces outlined by an artificial employment description that succinctly characterizes the period of map and cut back tasks additionally because the shuffle stage characteristics via corresponding distribution functions. This feature is beneficial to conduct sensitivity analysis of new schedulers and resource allocation policies applied to totally different employment varieties. The machine Engine could be a distinct event machine that accurately emulates the duty master practicality in the Hadoop cluster .A pluggable programming policy dictates the computer hardware

decisions on job ordering and also the quantity of resources allocated to totally different jobs over time.

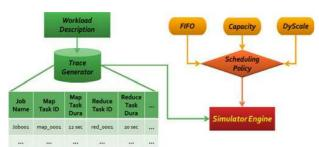


Figure 7: Simulator design.

Extend SimMR3 to emulate the DyScale framework conjointly extend SimMR to emulate the capability computer hardware[12] for consistent environments. Which have a tendency to summarize the three schedulers utilized in this paper below: FIFO: the default Hadoop computer hardware that schedules the jobs supported their arrival order. Capacity: users will outline totally different queues for various types of jobs. Every queue may be organized with a share of the entire range of slots within the cluster, this parameter is named queue capability. The event-driven machine SimMR consists of the subsequent three elements, see Figure 7:A Trace Generator creates a replayable MapReduce workload. additionally, the Trace Generator will produce traces outlined by an artificial employment description that succinctly characterizes the period of map and cut back tasks additionally because the shuffle stage characteristics via distribution functions. This feature is beneficial to conduct sensitivity analysis of new schedulers and resource allocation policies applied to totally different employment varieties. The machine Engine could be a distinct event machine that accurately emulates the duty master practicality in the Hadoop cluster. A pluggable programming policy dictates the computer hardware decisions on job ordering and also the quantity of resources allocated to totally different jobs over time. Extend SimMR3 to emulate the DyScale framework. We conjointly extend SimMR to emulate the capability computer hardware[12] for consistent environments. We have a tendency to summarize the three schedulers utilized in this paper below: FIFO: the default Hadoop computer hardware that schedules the jobs supported their arrival order. Capacity: users will outline totally different queues for various types of jobs. Every queue may be organized with a share of the entire range of slots within the cluster, this parameter is named queue capability.

Table 2

Processor Configuration With The Same Power Budget Of 84w

CONFIGU RATION	Type1	Type 2	Type 3	power
Homogenous -fast	4	0	0	84W
Homogenous -fast	0	0	21	84W
Heterogenou s	0	8	9	84W

Approximate the performance and power consumption of different cores from the offered measurements of the existing Intel processors [13], [14] execution the astronomy unit benchmark [15]. We have a tendency to observe that the Intel processors i7-2600 and E31240 (used within the HP Proliant metric capacity unit a hundred and twenty G7 server) are from a similar Sandy Bridge micro-architecture family and have

virtually identical performance [16]. In which have a tendency to boot differentiate the performance of map and scale back tasks on the simulated processors by victimization our experimental results reportable in . Tendency to summarize this knowledge in table 2 With an influence budget of 84W, decide 3 multi-core processor configurations, see table 2 In our experiments ,we simulate the execution of the Facebook employment on three completely different Hadoop clusters with multi-core processors. For sensitivity analysis, we have a tendency to gift results for various cluster sizes of seventy five, 120, and 210 nodes as they represent attention-grabbing performance things.

5.4 Simulation Results with Arrival Process

Carry out further experiments for comparing the performance of different configurations under changeable job arrival rates. Use the equivalent experimental setup use exponential inter-arrival times to drive the job arrival process and vary the average of the interarrival time between 50 and 1,000 sec. Consider three situation compare the work completion times of DyScale with first in first out situation a pair of. And compare the work completion times of DyScale with capability situation three compare the performance of DyScale with migration enabled and disabled as an example how a task migration feature will offer further performance opportunities.




Figure 8: Completion time of interactive and batch jobs under different configurations.

For bunch occupations (second line in Figure 8), the Heterogeneous arrangement with DyScale is more regrettable than the Homogeneous- moderate arrangement since cluster employments have more spaces to use in Homogeneous-moderate setup. Be that as it may, it beats the Homogeneous-quick arrangement by up to 30 percent. Generally speaking, the Heterogeneous arrangement with the DyScale scheduler indicates great and stable employment fulfillment times contrasted with both Homogeneous-moderate and Homogeneous-quick group designs with the FIFO scheduler. It is particularly obvious under higher burdens, i.e., when the between landing times are little and activity is bursty. In general, framework execution for the Heterogeneous arrangement with the DyScale scheduler is exceptionally hearty. At the point when the between entry time winds up bigger (i.e., under light load), the watched execution progressively focalizes to the situation when each activity is executed in confinement, and the consummation times are like the outcomes appeared in Figure9

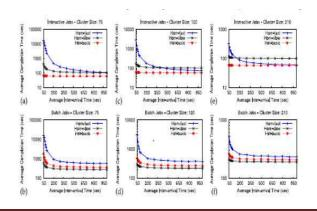


Figure 9: DyScale versus FIFO scheduler: the completion time of interactive jobs and batch jobs under different configurations, (a)-(b) the Hadoop cluster with 75 nodes, (c)-(d) the Hadoop cluster with 120 nodes, (e)-(f) the Hadoop cluster with 210 nodes.

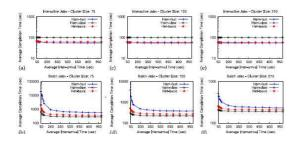


Figure 10: DyScale versus Capacity Scheduler: the completion time of interactive jobs and batch jobs under different configurations, (a)-(b) the Hadoop cluster with 75 nodes, (c)-(d) the Hadoop cluster with 120 nodes, (e)-(f) the Hadoop cluster with 210 nodes.

compare the basic DyScale (no task migration) and the advanced DyScale (with the task migration feature) and present the results in Figure 10 see that the migration feature always brings additional performance improvement for both interactive and batch jobs because it allows more efficient use of the cluster resources

6. CONCLUSION

DyScale is a new scheduling framework be able to implement on top of Hadoop. DyScale which create diverse virtual pools based on the core-types meant for multi-class job scheduling. The most important aim of this framework is taking benefit of capabilities of heterogeneous cores for achieving a variety of performance objectives. Which creates virtual clusters, have access to the same data stored in the primary distributed file system, and as a result, whichever job and dataset be able to processed by either fast or slow virtual resource pools, or their combination

7.REFERENCE

[1]J. Dean and S. Ghemawat, "MapReduce: simplified data processing on large clusters," in Proc. of OSDI '04, 2004.

[2] Anjana Sharma" Hadoop MapReduce Scheduling Algorithms – A Survey" IJCSMC, Vol. 4, Issue. 12, December 2015, pg.171 – 176

[3]. M. Zaharia, D. Borthakur, J. S. Sarma, K. Elmeleegy, S. Shenker, and I. Stoica, "Delay scheduling: A simple technique for achieving locality and fairness in cluster scheduling," in Proc. EuroSys, 2010, pp. 265–278

[4]J. Xie et al., "Improving mapreduce performance through dataplacement in heterogeneous hadoop clusters," in Proceedings of the IPDPS Workshops: Heterogeneity in Computing, 2010.

[5]G. Lee, B.-G. Chun, and R. H. Katz, "Heterogeneity- aware resource allocation and scheduling in the cloud," in Proceedings of the 3rd USENIX Workshop on Hot Topics in Cloud Computing, HotCloud, 2011.

[6]J. Polo et al., "Performance management of accelerated map reduce workloads in heterogeneous clusters," in Proceedings of the 41st Intl. Conf. on Parallel Processing, 2010.

[7]W. Jiang and G. Agrawal, "Mate-cg: A map reduce-like framework for accelerating data-intensive computations on heterogeneous clusters," in Parallel Distributed Processing Symposium (IPDPS), 2012.

[8]Q. Chen, D. Zhang, M. Guo, Q. Deng, and S. Guo, "Samr: A self-adaptive MapReduce scheduling algorithm in heterogeneous environment," in IEEE 10th International Conference on Computer and Information Technology (CIT), 2010

[9]F. Ahmad, S. T. Chakradhar, A. Raghunathan, and T. N. Vijaykumar, "Tarazu: Optimizing mapreduce on heterogeneous clusters," in Proc. ASPLOS, 2012, vol. 40, no. 1, pp. 61–74.

[10]Z. Zhang, L. Cherkasova, and B. T. Loo, "Benchmarking approach for designing a mapreduce performance model," in Proc. 4th ACM/SPEC Int. Conf. Perform. Eng., 2013, pp. 253–258

[11] S. Rao, R. Ramakrishnan, A. Silberstein, M. Ovsiannikov, and D. Reeves, "Sailfish: A framework for large scale data processing," in Proc. SOCC, 2012, p. 4.

[12]Apache. (2010). Capacity Scheduler Guide. [Online].Available:http://hadoop.apache.org/common/docs/r0.20.1/ capacity_scheduler.html

[13]A. Verma, L. Cherkasova, and R. H. Campbell, "Play it again,SimMR!" in Proc. Int. IEEE Conf. Cluster Compute., pp. 253–261,2011.

[14] S. Ren, Y. He, S. Elnikety, and S. McKinley, "Exploiting processor heterogeneity in interactive services," in Proc. 10th ACM Int. Conf.Autonomic Compute., 2013, pp. 45–58.

[15] H. Esmaeilzadeh, T. Cao, X. Yang, S. M. Blackburn, and K. S.McKinley, "Looking back and looking forward: Power, performance ,and upheaval," Commun. ACM, vol. 55, no. 7, pp. 105–114,2012

[16](2013).PassMark Software. CPU Benchmarks. [Online]. Available http://www.cpubenchmark.net/cpu.php?cpu=Intel+Xeon+F3.

http://www.cpubenchmark.net/cpu.php?cpu=Intel+Xeon+E3-1240+%40+3.30GHz